7105857 **STUDIO S** STUDIO[®] S WIDESPREAD LOW SPOUT 2-HANDLE BATHROOM FAUCET 1.2

GPM/4.5 I /MIN WITH I EVER HANDI ES




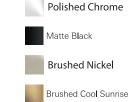
STANDARD SPECIFICATION:

- · Metal construction and washerless ceramic disc valve
- 1.2 gpm (4.5 L/min) flow rate meets WaterSense certification requirements
- Valve bodies with integrated flexible hose connections for 6"-12" (152-305 mm) installation
- Metal lever handles
- Brass push pop-up drain



AVAILABLE FINISHES:





CERTIFICATIONS:

- ADA
- . WaterSense
- CEC Certified
- CALGreen Compliant
- CSA B125.1
- ASME A112.18.1

NOTE: Install this product according to the installation guide. ADA, CSA compliant when installed to the specific requirements of these regulations.

We reserve the right to make revisions without notice to product specifications. 12-05-2024

US Tel: 1.855.815.0004 For the most current Specification Sheet,

Canada Tel: 855.836.9615 For the most current Specification Sheet, go to https://www.americanstandard-us.com. go to https://www.americanstandard.ca.



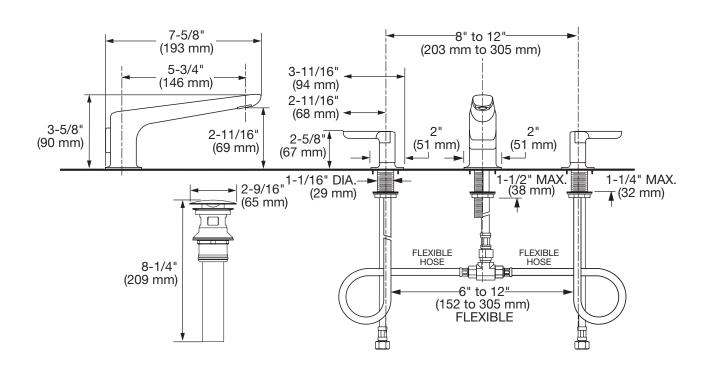
7105857 **STUDIO S** STUDIO[®] S WIDESPREAD LOW SPOUT 2-HANDLE BATHROOM FAUCET 1.2 GPM/4.5 I /MIN WITH I EVER HANDI ES



TECHNICAL DATA:

PRODUCT COMPONENTS:

Product Height	5.63 in (143 mm)
Product Length	7.63 in (193.8 mm)
Product Width	11.38 in (289.05 mm)
Fitting Spout Height	2.69 in (68.33 mm)
Fitting Spout Reach	5.69 in (144.53 mm)
Fitting Handle Height	2.63 in (66.8 mm)
GPM (Min)-GPM (Max)	1.2 GPM
Product Weight	4.385 lb4.387 lb



NOTE: Install this product according to the installation guide. ADA, CSA compliant when installed to the specific requirements of these regulations.

We reserve the right to make revisions without notice to product specifications. 12-05-2024 UŠ Canada

Tel: 1.855.815.0004 For the most current Specification Sheet,

Tel: 855.836.9615 For the most current Specification Sheet, go to https://www.americanstandard-us.com. go to https://www.americanstandard.ca.

